

## "For Signature Projects"








TimberForm Greenway	Model	Length	Width	Height	Seat Height	Mounting Options	
Contour Bench	2140-6	5' 10" [1780mm]	1' 9" [535mm]	2' 6" [760mm]	1' 4" [405mm]	<b>-E</b> * or <b>-P</b>	
Also offered with recycled plastic slats.	2140-8	7' 10" [2390mm]	1' 9" [535mm]	2' 6" [760mm]	1' 4" [405mm]	<b>-E</b> *or <b>-P</b>	
Specify 2153.	2140-10 <sup>1</sup>	9' 10" [2995mm]	1' 9" [535mm]	2' 6" [760mm]	1' 4" [405mm]	<b>-E</b> * or <b>-P</b>	
R	2140-12	11' 10" [3605mm]	1' 9" [535mm]	2' 6" [760mm]	1' 4" [405mm]	<b>-E</b> * or <b>-P</b>	
Material:  Options: Suggestions: Notes:	Frames of black powder-coated steel with kiln-dried 3 x 4 patterned wood slats.  Specify 2153 for 3 x 4 patterned recycled plastic slats.  Mounting method, frame color and slat material (wood or recycled plastic).  Specify matching litter container 2148 (wood) or 2157 (recycled plastic). Matching planters are available.  * Supplied as standard for embedment (permanent) mounting.  1 2140-10 and 2140-12 (wood) and 2153-8, 2153-10 and 2153-12 (recycled plastic) include one						

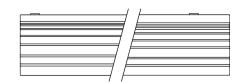


2153

2140



intermediate frame.



2153-6

2155-6

TimberForm Greenway	Model	Length	Width	Height	Seat Height	Mounting Options
Contour Bench	2141-6	5' 10" [1780mm]	1' 9" [535mm]	2' 6" [760mm]	1' 4" [405mm]	- <b>E</b> * or - <b>P</b>
with Armrests	21/11_71	6' 10" rooss1	1! 0" (505)	0' 6" (7001	1 4 1 1405	E*or D

2153-6



2140-6

2141-6	5' 10" [1780mm]	1' 9" [535mm]	2' 6" [760mm]	1' 4" [405mm]	- <b>E</b> * or - <b>P</b>
2141-71	6' 10" [2085mm]	1' 9" [535mm]	2' 6" [760mm]	1' 4" [405mm]	- <b>E</b> * or - <b>P</b>
2141-8	7' 10" [2390mm]	1' 9" [535mm]	2' 6" [760mm]	1' 4" [405mm]	- <b>E</b> * or - <b>P</b>
2141-10 <sup>1</sup>	9' 10" [2995mm]	1' 9" [535mm]	2' 6" [760mm]	1' 4" [405mm]	- <b>E</b> * or - <b>P</b>
2141-12	11' 10" [3605mm]	1' 9" [535mm]	2' 6" [760mm]	1' 4" [405mm]	- <b>E</b> * or - <b>P</b>



Material: Frames of black powder-coated steel with kiln-dried 3 x 4 patterned wood slats.

2140-6

Specify 2155 for 3 x 4 patterned recycled plastic slats.

Options: Mounting method, frame color and slat material (wood or recycled slats).

Suggestions: Specify matching litter container 2148 (wood) or 2157 (recycled plastic). Matching planters are available.

Notes: \* Supplied as standard for embedment (permanent) mounting.

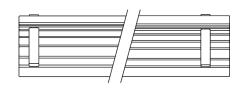
2155-8 (recycled plastic) includes one intermediate frame without armrest.

2141-7, 2141-10 and 2141-12 (wood) and 2155-7, 2155-10 and 2155-12 (recycled plastic) include one

intermediate frame "with armrest".







2155-6

For TimberForm Greenway tables and seats please see page 91.



Model	Length	Width	Height	Seat Height	Mounting
2142-6	5' 10" [1780mm]	1' 9" [535mm]	2' 6" [760mm]	1' 4" [405mm]	Wall Face
2142-8	7' 10" [2390mm]	1' 9" [535mm]	2' 6" [760mm]	1' 4" [405mm]	Wall Face
2142-10¹	9' 10" [2995mm]	1' 9" [535mm]	2' 6" [760mm]	1' 4" [405mm]	Wall Face
	2142-6 2142-8	2142-6 5' 10" [1780mm] 2142-8 7' 10" [2390mm]	<b>2142-6</b> 5' 10" [1780mm] 1' 9" [535mm] <b>2142-8</b> 7' 10" [2390mm] 1' 9" [535mm]	2142-6       5' 10" [1780mm]       1' 9" [535mm]       2' 6" [760mm]         2142-8       7' 10" [2390mm]       1' 9" [535mm]       2' 6" [760mm]	2142-6       5' 10" [1780mm]       1' 9" [535mm]       2' 6" [760mm]       1' 4" [405mm]         2142-8       7' 10" [2390mm]       1' 9" [535mm]       2' 6" [760mm]       1' 4" [405mm]

Material:

Frames of black powder-coated steel with kiln-dried 3 x 4 patterned wood slats.

Specify 2154 for 3 x 4 patterned recycled plastic slats.

Options: Wall-top mounting, frame color and slat material (wood or recycled plastic). For wall-top rather than wall-face mounting, specify 2145 (wood) or 2158 (recycled plastic). Indicate length of bench (-6, -8 or -10) and wall height

at each end of bench.

Suggestions: Specify matching litter container 2148 (wood) or 2157 (recycled plastic). Matching planters are available.

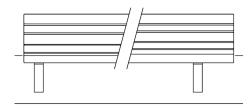
Notes: Wall mounting bolts by others.

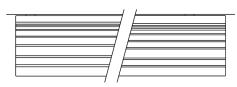
2142-10 and 2145-10 (wood); and 2154-8, 2154-10 and 2158-8, 2158-10 (recycled plastic) include one

intermediate frame.



2154





2142	2142-6	2154-6	2142-6	2154-6

TimberForm Greenway	Model	Length	Width	Height	Seat Height	Mounting	
Wall-mount Contour Bei	nch 2143-6	5' 10" [1780mm]	1' 9" [535mm]	2' 6" [760mm]	1' 4" [405mm]	Wall Face	
with Armrests	2143-8	7' 10" [2390mm]	1' 9" [535mm]	2' 6" [760mm]	1' 4" [405mm]	Wall Face	
Also offered with recycled plastic slats.  Specify 2156. Mate	2143-10 <sup>1</sup>	9' 10" [2995mm]	1' 9" [535mm]	2' 6" [760mm]	1' 4" [405mm]	Wall Face	
	Material: Frames of bla	ck nowder-coated	steel with kiln-dr	ied 3 x 4 natterne	d wood slats		



Material:
Options:

Frames of black powder-coated steel with kiln-dried 3 x 4 patterned wood slats

Specify 2156 for 3 x 4 patterned recycled plastic slats.

Wall-top mounting, frame color and slat material (wood or recycled plastic). For wall-top rather than wall-face mounting, specify **2146** (wood) or **2159** (recycled plastic). Indicate length of bench (-6, -8 or -10) and wall height at each end of bench.

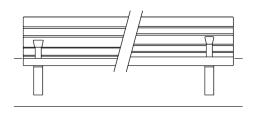
Suggestions: Notes: Specify matching litter container 2148 (wood) or 2157 (recycled plastic). Matching planters are available.

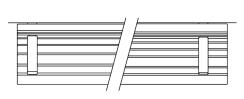
Wall mounting bolts by others.

2156-8 and 2159-8 (recycled plastic) include one intermediate frame without armrest. 2143-10 and 2146-10 (wood) and 2156-10 and 2159-10 (recycled plastic) include one intermediate frame "with armrest".

2156







2143 2143-6 2156-6 2143-6 2156-6

## "For Signature Projects"







TimberForm Greenway	Model	Length	Width	Height	Seat Height	Mounting Options
Seat  Also offered with recycled plastic slats.  Specify 2151.	2139-4	3' 10" [1170mm]	1' 5" [430mm]	1' 4" [405mm]	1' 4" [405mm]	- <b>E</b> * or - <b>P</b>
	2139-6	5' 10" [1780mm]	1' 5" [430mm]	1' 4" [405mm]	1' 4" [405mm]	- <b>E</b> * or - <b>P</b>
	2139-8	7' 10" [2390mm]	1' 5" [430mm]	1' 4" [405mm]	1' 4" [405mm]	- <b>E</b> * or - <b>P</b>
	2139-10 <sup>1</sup>	9' 10" [2995mm]	1' 5" [430mm]	1' 4" [405mm]	1' 4" [405mm]	- <b>E</b> * or - <b>P</b>
	2139-12 <sup>1</sup>	11' 10" [3605mm]	1' 5" [430mm]	1' 4" [405mm]	1' 4" [405mm]	- <b>E</b> * or - <b>P</b>

Material:

Notes:

Frames of black powder-coated steel with kiln-dried 3 x 4 patterned wood slats.

Specify 2151 for 3 x 4 patterned recycled plastic slats.

Options: Suggestions:

Mounting method, frame color and slat material (wood or recycled plastic slats). Specify matching litter container **2148** (wood) or **2157** (recycled plastic). Matching planters are available.

\* Supplied as standard for embedment (permanent) mounting.

<sup>1</sup> 2139-10 and 2139-12 (wood); and 2151-8, 2151-10 and 2151-12 (recycled plastic) include one

intermediate frame.



2151





2139 2139-6 2151-6 2139-6 2151-6

TimberForm Greenway	Style	Model	Length	Width	Height	Mounting
Litter Container	Open Top	2148-OT	2' 0" [610mm]	2' 0" [610mm]	2' 6" [760mm]	Surface*
Also offered with recycled plastic slats.  Specify 2157.	Flat Top	2148-FT	2' 0" [610mm]	2' 0" [610mm]	2' 7" [785mm]	Surface*
Specify 2157.	Dome Top	2148-DT	2' 0" [610mm]	2' 0" [610mm]	3' 1" [940mm]	Surface*
Ash	n/Dome Top	2148-AT	2' 0" [610mm]	2' 0" [610mm]	3' 0" [915mm]	Surface*
H	Hamper Top	2148-HT	2' 0" [610mm]	2' 0" [610mm]	3' 2" [965mm]	Surface*

Material: Frame of black powder-coated steel with kiln-dried 3 x 4 patterned wood surround.

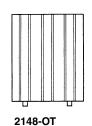
Specify 2157 for 3 x 4 patterned recycled plastic slats.

**Options:** Top color and surround material (wood or recycled plastic slats).

otes: Includes 36-gallon plastic liner. Top matches frame unless otherwise specified,


except the Hamper Top which is brushed stainless steel. Key-locking tops are standard on -FT, -DT and -AT models.

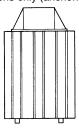
\* For permanent or movable applications only (anchoring bolts by others).













2148-HT "Large Capacity"